

MODEL:TP-3070R








MODEL:TP-3070R


PRODUCT INDENTIFICATION

THE PUMP BODY CHANGED IN 2019. LOCATE IDENTIFYING MARKS ON PUMP BODY JOINT TO ENSURE CORRECT PARTS ARE ORDERED.

'RS' TYPE - CURRENT MODEL



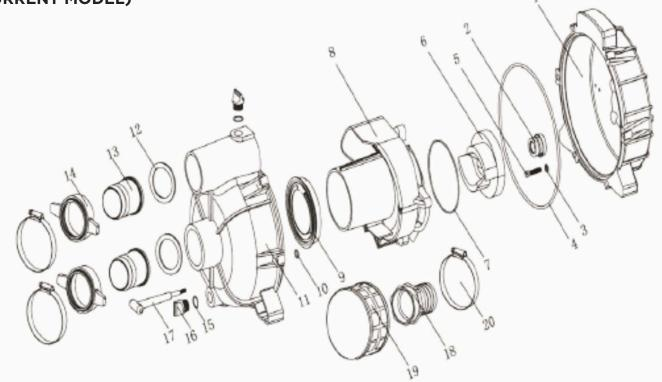
'T' TYPE - DISCONTINUED 2019





MODEL:TP-3070R

PUMP ASSEMBLY 'RS' TYPE (CURRENT MODEL)

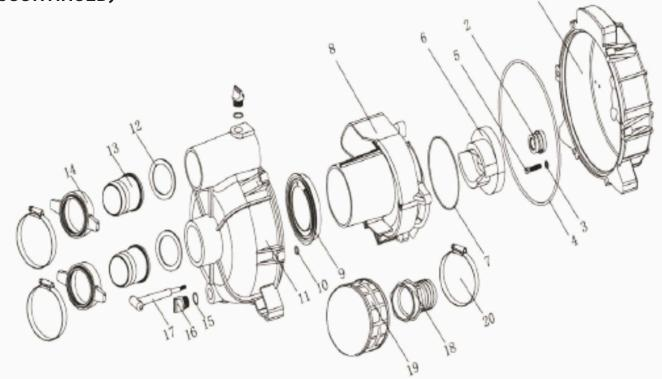


REF #	DESCRIPTION	QTY	BE PART #
1	Water Pump Joint (RS Type)	1	50.103.204
2	Mechanical Seal Assembly	1	50.103.202
4	Water Pump Joint Cushion	1	
7	Whorl Case Sealing Ring	1	
9	Inlet Water Gasket	1	
10	Gasket	6	
6	Impeller	1	50.103.201
8	Whorl Case	1	50.103.206
11	Pump Body	1	50.103.207
15	Drain Plug Washer	1	50.103.203
16	Drain Plug	1	
17	T-Bolt	6	50.103.208
18	Suction Hose Interface	1	50.103.205
19	Strainer	1	
**	Complete Pump and Frame Assembly	1	85.150.213



MODEL:TP-3070R

PUMP ASSEMBLY 'T' TYPE (DISCONTINUED)

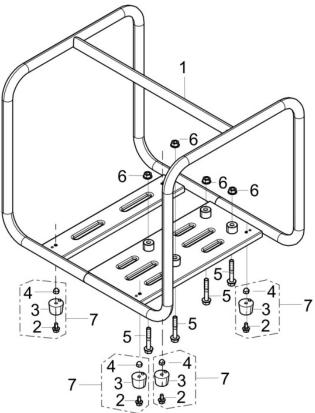


REF #	DESCRIPTION	QTY	BE PART #
1	Water Pump Joint (RS Type)	1	50.103.204T
2	Mechanical Seal Assembly	1	50.103.202T
4	Water Pump Joint Cushion	1	
7	Whorl Case Sealing Ring	1	
9	Inlet Water Gasket	1	
10	Gasket	6	
6	Impeller	1	50.103.201
8	Whorl Case	1	50.103.206
11	Pump Body	1	50.103.207
15	Drain Plug Washer	1	50.103.203
16	Drain Plug	1	
17	T-Bolt	6	50.103.208
18	Suction Hose Interface	1	50.103.205
19	Strainer	1	



MODEL:TP-3070R

FRAME ASSEMBLY



REF #	DESCRIPTION	QTY	BE PART #
2	Bolt	4	
3	Engine Frame Shock Absorption Seat	4	50.002.205
4	Acorn Nut	4	

***REFER TO THE POWEREASE 225 FOR ENGINE BREAKDOWN AND ENGINE PARTS**





If you need technical assistance call:



(8:00am - 4:30pm PST, Mon - Fri)